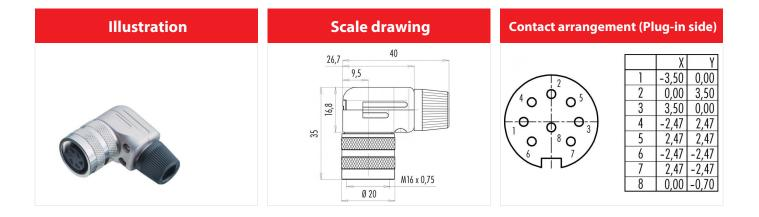
Product data sheet Miniature connectors



Product description

M16 IP40 female angled connector, Contacts: 8 DIN, 6.0 - 8.0 mm, shieldable, solder, IP40

Area Order number M16 IP40 series 682 99 0154 12 08



You can find the component part drawing and assembly instructions on the next page.

Technical data

General values

Connector design Connector locking system Termination Wire gauge (mm) Wire gauge (AWG) Cable outlet Upper limit temperature Lower limit temperature Customs tariff number Packaging Unit female angled connector screw solder max. 0.75 mm² max. 18 6.0 - 8.0 mm 85 °C - 40 °C 85369010 50

Electrical values

Rated current (40 °C) Rated voltage Rated impulse voltage Pollution degree Overvoltage category Insulating material group Insulation resistance EMC compliance Degree of protection Mechanical operation

Material

Contact material Contact plating Contact body material Housing material REACH SVHC 5 A 60 V 500 V 1 I III $\geq 10^{10} \Omega$ shieldable IP40 > 500 Mating cycles

CuSn (bronze) Ag (silver) PBT (UL94 V-0) Zinc die-cast nickel-plated CAS 7439-92-1 (Lead)

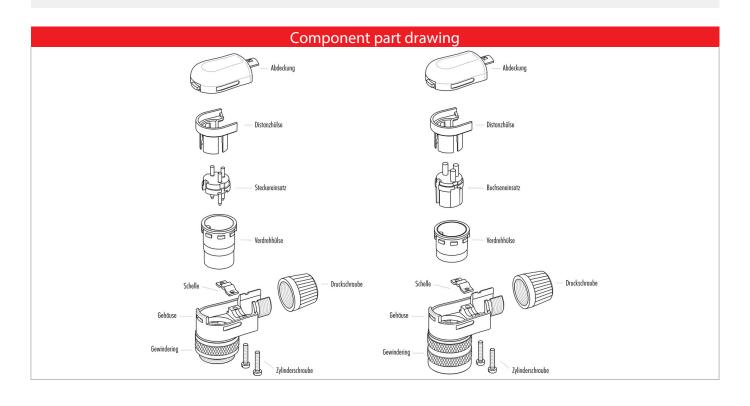
Product data sheet Miniature connectors

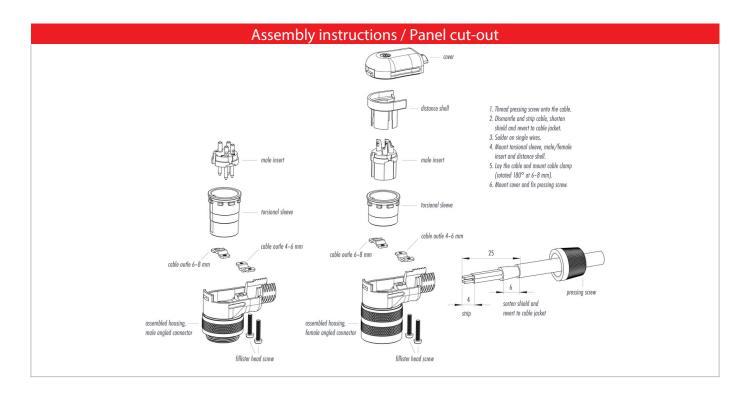


Product description

M16 IP40 female angled connector, Contacts: 8 DIN, 6.0 - 8.0 mm, shieldable, solder, IP40

Area Order number M16 IP40 series 682 99 0154 12 08





Product data sheet Miniature connectors



Product description

M16 IP40 female angled connector, Contacts: 8 DIN, 6.0 - 8.0 mm, shieldable, solder, IP40

Area Order number M16 IP40 series 682 99 0154 12 08

Security notices

The connectors are designed for use in plant, control system and electrical equipment. The end user is responsible for checking whether the connectors are suitable for use in other applications.

To lock the cable connector to the equipment connector, the threaded ring is tightened until it is 'finger-tight' (approx. 50 cNm).